


Euroleague Basketball



THE ROAD TO

SUCCESS





OBJECTIVES


- EUROPEAN SYNERGIES
- CONTEXT & PRINCIPLES
- EVOLUTION
- STAKEHOLDER RELATIONSHIPS
- NEW ERA
- FUTURE
- GOVERNANCE TRENDS











EUROPEAN SYNERGIES

- INDOOR TEAM SPORT
- SPORT POPULARITY
- FAN DEMOGRAPHICS
- VENUES
- CALENDARS
- OWNERSHIP / BUSINESS



5

INTRODUCTION

- 1891 BASKETBALL
- 1932 FIBA
- 1957-58 EUROPEAN CUP FOR MEN'S CHAMPION CLUBS
- 2000 EUROLEAGUE BASKETBALL

GOVERNANCE

FINANCE



Euroleague Basketball










29 MAY 2000

- ULEB + 3x DOMESTIC LEAGUES + 16 CLUBS SIGNED A PROTOCOL OF CONSTITUTION
- PARTICIPATING CLUBS PER LEAGUE
- CLUB REQUIREMENTS
- CLUB RIGHTS & OBLIGATIONS
- GOVERNANCE
- COMPANY CONSTITUTION
- LICENCE CONTRACT









2000+ STABILITY

- 10x THREE YEAR A LICENCE
- 13x DOMESTIC LEAGUE
 CHAMPIONS
- 1x EUROCUP CHAMPION





ELITE CLUBS

- 2000-01 TWO PARALLEL COMPETITIONS
- MACCABI TEL AVIV, PANATHINAIKOS ATHENS, CSKA MOSCOW, EFES ISTANBUL - FIBA ORGANISED SUPROLEAGUE
- 2001-02+ ALL ELITE CLUBS AND DOMESTIC LEAGUES IN THE EUROLEAGUE

Euroleague

Competition: EGROLEAGOIL Date: 16.10.2000 1	Game n*: 1/me: 20 - 4	5	1.4	01.2	-		neecR ive:Si				
Made: MADRID		-	_				in:				
Team A REAL MADRID C F			RUNNING SCORE								
Time-outs Te	am fouls		4	В		A	B	A	B	A	В
DE 2 Period DE 2			1	1	4	41	41 m		81	32132	21
3 3 4 Period 3 2023			7	7 .	9	42	42		82	12212	22
and a second	- CARRIAN	4.		3	1	43	45 e		83	12313	
Extra periods			4	K 6	9	-44	44		84	12412	Contraction of the second
Players No	Fouls	A.,	8	5 14	-	45	450	85	85	12512	the second s
			6	6	-	46	46 47 48 ①	and the second se	86	12612	
STRUELENS E. 5	8 <u>8 8 8</u>	5	Z	Zh.	Ø.	41	47		87	12712	Contraction of the local division of the loc
ATCRATEVIC A. G	0		8	8	7	495	400		88	12812	C. C. Barresson
ANGULD L. 7	B B B -	A	10	10 10	й.	49	49		89	12912	
NUÑEZ R 8	XP	-			н.	300	50		90 91	13013	
MEEK E. 9	x P ® P P, P P	5	12	10 m	-	01	52 D		91 92	13113	
HERREROS A. (m) H	X P B			13	1	S	52 58 g		92	13213	and the second second
MILIC M 12	x P B P P - x B P	12	14	14 0	5	54	90 <u>#</u>		94	13313	
ZIDEK J. H	X B P			NO B	10		B6	and the second se	94	13413	
ZIDEK J. 13 IOPEZ R. 14	XP.PPB-	-	16	56	10	56	56		96	13613	to the second
1		12-1	17	16 6 17 18	a	57	57 n	97		13713	
		-	16	18	1	58	58	98		13813	
oach: SCARIDLO 5.	1430	C-	6	10 0	4				99	13913	
ssistant coach: GONZALEZ A	AGE	1	20	20	1	60	50 y 60		100	14014	
eam B OLYMPIAKOS B		4		21 4		61			101	14114	
	am fouls	r	and the second sec	22	1		620		102	14214	
Period DECE		9		34			68 25	and the second second	103	14314	and the second s
			24	10 A	12	64	64 m		104	14414	14
	PI GUTTERIO		26	25		65	66 m	105	105	14514	15
Extra periods			26	26 13	a	66	66	106	106	14614	6
Players Nº	Fouls	12	21	27		67	67 0	107	107	14714	7
	12345		28	26 1	4	68	68	108	108	14814	8
BOUDOURIS N 41		0		29			69	109	109	14914	9
TSALIRIS D 01	Contraction of the local division of the loc		30	30	14.	70	70 00	110	110	15015	q
RISADER S. 98				34 9	-	71	71	111	111	15115	1
JOULIS V KO-	AAA	and the second s	-	32	γ.		72	112	112	15215	2
TOMIC N GUB 11 (2. P. P. P	1		33	1		130	113	and a state of the	153 15	3
DE HIGHEL I 120	PBPP			34 10	A		74	114		15415	
FENERUNG P. 150	c	100-6	_	35 8	7		75	115	the second s	15515	
RADJA D 1410	PB		36	36 4	1	76		116	the second se	15615	Care and the second sec
RIVERS D. 156	PRPPR		C	37 A	1		77	117		15715	
		And the second s		36		78	and the second se	118		15815	Contraction of the local distance of the loc
			20	and an income	-		79	119	the second s	15915	_
				401		80	80 V	120	120	16018	0
Nache Zouros E.	7 P		40	14	_	-	and the second se			and the second se	1000
sistant coach: 05/0310 1-	7			ore: T	oar	n A	75	1	eam B	73	
cores: Period (1) A 12 B 23	2A 20 8 10	Final	190	ore: T			_75				
cores: Period (1) A 12 B 23 Period (3) A 16 B 16	(4) A 22 B 18	Final	l so	ore: T winnin	g tes	arte .	- 75 REAL	MAD	RID F	c	
cores: Period (1) A 12 B 23 Period (3) A 16 B 16 Extra periods A 17	(a) A 22 B 18 B	Final	l so	ore: T winnin		art .	_75	· Man	RID F		
cores: Period (1) A 12 B 23 Period (3) A 16 B 16 Extra periods A 17 Corekeeper: ORTIZ E	(1) A 22 B 18 (4) A 22 B 18 B	Final	l so	ore: T winnin	g tex	art .	75 REAU Spouts	· Man	RID F	c	
cores: Period (1) A 12 B 23 Period (3) A 16 B 16 Extra periods A 17	(A 22 B.18 (A 22 B.18 B- 	Final	l so	ore: T winnin	g tex	art .	75 REAU Spouts	· Man	RID F	c	









OWNERSHIP & GOVERNANCE

- 75% EUROLEAGUE LICENSED CLUBS
- 25% ULEB + DOMESTIC LEAGUES
- SHAREHOLDERS SHAREHOLDERS EXECUTIVE BOARD









LICENSED CLUBS

- AX ARMANI EXCHANGE MILAN (ITA)
- BASKONIA VITORIA-GASTEIZ (ESP)
- CSKA MOSCOW (RUS)
- EFES ISTANBUL (TUR)
- FC BARCELONA (ESP)
- FENERBAHCE ISTANBUL (TUR)
- MACCABI TEL AVIV (ISR)
- OLYMPIACOS PIRAEUS (GRE)
- PANATHINAIKOS ATHENS (GRE)
- REAL MADRID (ESP)
- ZALGIRIS KAUNAS (LTU)





panathinaikos bc opap









11



LEAGUE REVENUES

- EUROLEAGUE MEDIA RIGHTS
- CORPORATE PARTNERSHIPS AND
 LICENSING
- EUROLEAGUE FINAL FOUR
- MISCELLANEA
- EUROCUP MEDIA RIGHTS



12

LEAGUE EXPENDITURES

- EUROLEAGUE CLUBS ECONOMIC
 DISTRIBUTION
- ORGANISATIONAL SERVICES
- PRODUCTION EXPENSES
- EUROLEAGUE FINAL FOUR
- MISCELLANEA
- EUROCUP CLUBS ECONOMIC
 DISTRIBUTION





NBA

- GLOBAL MARKET LEADER
- COMPETITOR & PARTNER
- PRE-SEASON GAMES
- CLINICS
- BUSINESS SUMMIT
- TRANSFER OF KNOWLEDGE
- VIDEO GAME
- PLAYER TRANSFERS / DRAFT





FIBA

- 2000 DISTANCE
- 2001 ACCEPTANCE
- 2004 AGREEMENT
- 2012 FIBA VIOLATE INTERNATIONAL CALENDAR CLAUSE FROM AGREEMENT
- NEW STATUS QUO



We Are Basketball




15



ECA, EHC, FCH

- INFORMAL COLLABORATION, SHARING BEST PRACTICES
- BI-ANNUAL MEETINGS
- NATIONAL TEAMS, INTERNATIONAL / EUROPEAN / NATIONAL FEDERATION RELATIONS, PLAYER'S INSURANCE, GOVERNANCE, **REVENUE SHARING...**







NEW ERA

- EXTERNAL CASH INJECTION NEEDED
- OFFER LONG TERM STABILITY TO ALL STAKEHOLDERS
- DELIVER MAJOR PRODUCT IMPROVEMENTS
- STRATEGIC INDUSTRIAL PARTNER:
- EXPERTISE
- PRODUCT INVESTMENT
- JOINT GROWTH







THE FIRST AND ONLY EUROPEAN



JOINT VENTURE FINANCES

- €630m GUARANTEED (€360m FOR CLUBS ECONOMIC DISTRIBUTION)
- €872m PROJECTED BUSINESS PLAN
- 2018-19 CLUBS ECONOMIC
 DISTRIBUTION: €200k MINIMUM UP
 TO €5.8m





2018-19 CLUB EXPENSES • EUROLEAGUE AVERAGE €22.4m

- 55% PLAYER SALARIES
- 14% OTHER SPORTS AREA SALARIES
- 12% OVERHEADS
- 9% BUSINESS AREA INCLUDING SALARIES
- 7% COMPETITION EXPENSES
- 3% OTHERS





LEAGUE STAFE

- 72 EMPLOYEES + 10 INDEPENDENT CONTRACTORS
- 41 BUSINESS
- 18 CORPORATE
- 9 BASKETBALL OPERATIONS
- 4 PRESIDENCY
- BARCELONA & LUXEMBOURG CITY







2016 +STABILITY

- 11x LONG TERM LICENCES
- 4x DOMESTIC LEAGUE CHAMPIONS
- 1x EUROCUP CHAMPION







COMPETITION SYSTEM

- WEAKER DOMESTIC LEAGUE CLUBS -MORE GUARANTEED GAMES
- STRONGER DOMESTIC LEAGUES
 CLUBS LESS GUARANTEED GAMES, MORE IN LATTER PHASES
- NOW ALL CLUBS WANT MORE GAMES







FUTURE

- LONG TERM GROWTH IN FINANCIAL HEART OF EUROPE
- INCREASE PRESENCE IN STRATEGIC MARKETS: GERMANY, FRANCE, UNITED KINGDOM, ITALY
- INCREASE BRAND VALUE
- INCREASE EUROLEAGUE LICENCE VALUE






25

GOVERNANCE TRENDS

- EUROLEAGUE BASKETBALL
- UEFA CLUB COMPETITIONS SA
- EHF CHAMPIONS LEAGUE
- INTERNATIONAL SWIMMING LEAGUE
- AIBA SUSPENSION
- EUROPEAN COMMISSION: FIBA & INTERNATIONAL SKATING UNION



"FANS ARE THE BIGGEST PART OF OUR SUCCESS"

JORDI BERTOMEU, PRESIDENT AND CEO, EUROLEAGUE BASKETBALL

